## **Growth-promoting implants 101**

**G. Crawford, PhD** Merck Animal Health, Jasper, MN 56144

### Abstract

Growth-promoting implants serve a very important purpose in the United States beef cattle industry. Despite being recognized as providing the greatest return-on-investment of any animal health technology in the feedlot segment, there is still much unknown about implants and where and when they should be applied. There are 27 FDA-approved growth-promoting implants marketed today. They all work, and they all serve a purpose. There are a few keys rules that can help narrow down the 27 available options to fit a specific situation: 1) match implant potency to the stage of cattle growth and nutrients available (in other words, don't over-implant), 2) don't run out of implant, particularly when cattle are near harvest, and 3) apply implants correctly. By understanding what implants are available, how they can best be administered, and what implants fit certain situations, producers and practitioners can take advantage of this valuable tool to optimize performance of cattle in the suckling, stocker, and feedlot segments.

Key words: growth-promoting implants, cattle

#### Introduction

Growth-promoting implants have been widely used in the beef cattle industry for over 60 years. The first growth-promotant for beef cattle, diethyl stilbestrol (DES), gained FDA approval as an oral feed additive in 1954 and as an implant in 1957. Since the first growth-promoting implants were approved, the technology has evolved from conventional estradiol-only implants to trenbolone acetate (TBA) implants (Finaplix®-S and Finaplix®-H, Merck Animal Health, Madison, NJ) in 1987, TBA-estradiol combination implants in 1991 (Revalor®-S, Merck Animal Health, Madison, NJ), and long-acting (200-day) combination implants in 2007 (Revalor®-XS, Merck Animal Health, Madison, NJ). The history and key milestones in implant development have been well-reviewed.<sup>11</sup> Today, it is estimated that greater than 90% of fed cattle receive at least one implant during the course of their lives.1 The percentage of suckling calves receiving growth-promoting implants is much lower (29.5%).16

The performance response to growth-promoting implants varies with the type of implant used, baseline performance of cattle, stage of production, and various other factors. Steers receiving an implant regimen with two combination (TBA + estradiol) implants had 20% greater average daily gain (ADG), 13.5% greater feed efficiency, and 7.5% greater hot carcass weight (HCW) compared with non-implanted steers.<sup>6</sup> For suckling calves and stocker calves the response to implants may vary greatly due to variation in forage type and availability, variation in dam milk production for suckling calves, and other factors. In suckling calves, implants resulted in a 0.11 lb. average increase in ADG compared with non-implanted suckling calves.<sup>17</sup> In stocker calves, implants resulted in a 0.15 lb. average increase in ADG compared with non-implanted stocker calves.<sup>12</sup> Because of these large responses, growth-promoting implants are recognized as the animal health technology that offers the greatest monetary return in the feedlot segment and the second-largest monetary return (behind dewormers) in the cow-calf and stocker segments.<sup>13</sup>

Despite implants being available for over 60 years, there are still many unknowns with this technology. Part of this is likely due to the large quantity (27 as of this writing) of different implants available. This paper will address many of the unknowns related to implanting as well as other basic topics related to utilizing growth-promoting implants in beef cattle.

## How do implants work?

Implants are placed subcutaneously in the posterior side of the animal's ear. Once properly inserted, the hormones contained within the implant begin to release into the bloodstream in a biphasic manner (Figure 1). Most implants contain either an androgen (TBA or testosterone), an estrogen (estradiol 17-beta or estradiol benzoate) or a combination of TBA and estrogen. Some implants also contain progesterone. One exception to the hormones listed above is Ralgro<sup>®</sup> (Merck Animal Health, Madison, NJ), which contains zeranol. Zeranol is not technically an estrogen but produces estrogen-like responses and therefore is often classified as an estrogenic implant. The active ingredients are contained within a carrier (or excipient) which is designed to slowly release the active ingredients into the bloodstream.

The specific mode-of-action of growth-promoting implants has been characterized, including in a recent review.<sup>18</sup> In brief, the primary effect of estrogenic implants is thought to be an indirect effect through an altered somatotropic axis. This is accomplished through an increase in pituitary size, which increases insulin-like growth-factor I (IGF-I) production and alters IGF-I and somatotropin (ST) binding characteristics. These alterations increase circulating ST, create a more efficacious release pattern, and a more responsive muscle, resulting in stimulus of muscle growth.<sup>11</sup>

Conversely, androgens have a more direct effect on muscle growth through stimulation of quiescent satellite cells. Satellite cells are capable of fusing to existing muscle fiber and ultimately donating their nuclei to support increase protein synthesis.<sup>11</sup> Further, TBA has been shown to decrease cortisol, which results in decreased protein degradation.<sup>9</sup>

The net effect of the modes-of-action of growth-promoting implants is an increase in lean muscle mass and an increase in mature body weight with limited effect on body fat deposition.<sup>10,11</sup> The functional significance of an increase in mature body weight is that immature cattle can more efficiently deposit lean muscle than mature cattle. Because of the lack of effect on fat deposition, if implanted cattle are to be fed to a desired fatness (as a percentage of empty body fat, for example), they will need to be fed to heavier weights than non-implanted cattle. Chemically mature body weight is the weight at which cattle reach at least 28% empty body fat and is thought to be increased by approximately 100 lbs. through the use of implants.<sup>8,19</sup>

One potential drawback to growth-promoting implants is the effect on reproduction if heifers are implanted as suckling calves. Several studies have been conducted to assess the effect of suckling calf implants on subsequent breeding and reproduction, with mixed results.<sup>17</sup> In general, it appears that implanting

heifer calves shortly after birth may be detrimental to subsequent breeding, and multiple implants prior to breeding may also be detrimental. Implanting at branding (30-90 days-of-age) has minimal impact on breeding.<sup>17</sup>

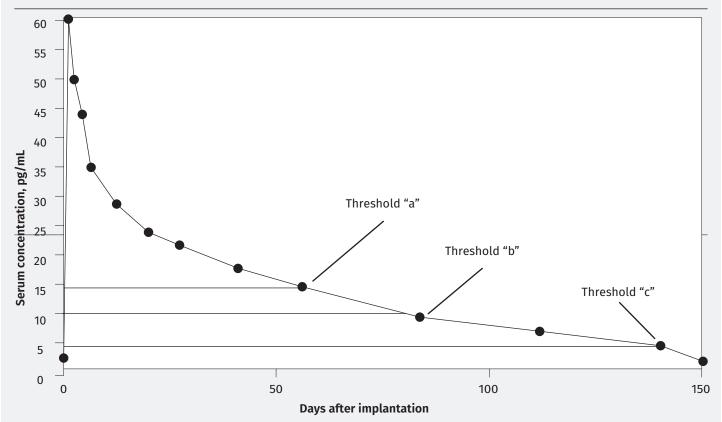
#### How long will implants last?

The mode-of-action discussion often leads to one of the primary questions regarding implants: How long do they last? There are several factors that can impact any estimation of implant "payout", or the time, in days, that the implant will elicit a growth response in cattle. Effective payout of growth-promoting implants was proposed to be dependent upon threshold serum or plasma hormone concentration for an implant response.<sup>3</sup> It was further suggested that suckling calves will likely have a lower threshold of implant response than finishing cattle that are nearing physiological maturity (Figure 1).<sup>3</sup> This means that a suckling calf will respond to a lower dose of hormone than a finishing steer or heifer. Three scenarios were described where cattle may have a threshold serum or plasma hormone concentration for an implant response of 5, 10, of 15 pg/mL.<sup>3</sup> Based on these theoretical thresholds, the same implant may last 55, 80 or 140 days. A functional example of this is Ralgro. In finishing cattle, Ralgro is often recognized to have an effective payout of only 60-70 days. However, in suckling calves Ralgro may have an effective payout of 100 days or more. This response may also be due to a potentially slower release rate of implants in younger cattle.<sup>3</sup>

Effective implant payout may also be affected by the implant carrier. Carriers utilized for growth-promoting implants consist of lactose (Ralgro, Finaplix-S, and Finaplix-H), polyethylene glycol (PEG; Synovex<sup>®</sup> implants, Zoetis Animal Health, Parsippany, NJ), cholesterol (Revalor<sup>®</sup> implants, Merck Animal Health, Madison, NJ), and silastic rubber (Encore<sup>®</sup> and Compudose<sup>®</sup>, Elanco Animal Health, Greenfield, IN). The silastic rubber carrier is insoluble, meaning that the rubber carrier will remain present in the ear of cattle even after the hormone active ingredient has depleted. All other carriers are soluble and will degrade over time. The lactose carrier is often recognized as having a faster payout than other carriers. Though some suggest that PEG may have a faster payout than cholesterol, there have been no studies to support any performance differences when equal hormone concentrations are compared in implants with either a PEG or cholesterol carrier. Finally, silastic rubber implants are designed to extend implant payout and as such have a longer payout than cholesterol, PEG or lactose-based implants.

Keeping in mind the various factors that affect implant payout listed in the paragraphs above, common estimates of payout for various implants are listed in Table 1. In general, traditional implants payout over a course of approximately 130 days, while extended-release implants have a payout of approximately 200 days (Compudose, Revalor-XS, Revalor-XH, Synovex One Feedlot, and Synovex One Grass) or 400 days (Encore). However, it is important again to remember the biphasic nature of implant payout. Though implants may elicit a growth response at the end of the payout period, that response is not optimal. For instance, research was recently conducted in heifers5 and steers<sup>14</sup> to determine the ideal payout window for Revalor-200. Each study consisted of 180 days-on-feed and Revalor-200 being applied on day 20, 60, 100, or 140 of the feeding period, resulting in terminal implant windows of 160, 120, 80, and 40 days. The results suggested the ideal window to optimize ADG, feed efficiency, and HCW was between 90-100 days-on-feed.

**Figure 1:** Biphasic nature of hormone absorption from a growth-promoting implant. Thresholds "a", "b", and "c" depict theoretical thresholds of implant response below which cattle will not receive a benefit from the implant. Adapted from Brandt et al (1997).



The advent of long-acting or extended-release combination implants for feedlot cattle (Revalor-XS and XH, Synovex One Feedlot) has allowed for flexibility in implanting due to the extended hormone release. In many cases, the payout of these implants will cover the entire days-on-feed for a group of cattle, thereby reducing labor needs, facility needs and risk of injury to cattle.

# Proper implanting technique and common implanting abnormalities

An excellent overview of implant best practices has recently been published.<sup>15</sup> In addition to being implanted, a steer or heifer being processed in the working chute may receive 1-2 (or more) vaccines, 1-2 dewormers and/or external parasiticides, an antibiotic, a live microbial drench, and an eartag. When considering the value of all of these practices, one could argue that implanting should be the rate-limiting step at cattle processing. If implants are applied correctly, the results quoted in previous sections can be realized. However, lack of care and/or sanitation can reduce the gains realized from implanting. Research in a commercial feedlot in Oklahoma analyzed implanting technique from 1,183 steers and correlated implant abnormalities to ADG of individual steers.<sup>2</sup> It was found that 81% of the implants identified were normal and 19% abnormal. The most common abnormality was partial implants. The steers that were deemed to have a partial implant gained 0.11 lbs./day less than steers with a normal implant, though this difference was not statistically significant. Missing implants represented the second-most common abnormality and resulted in a decreased ADG of 0.49 lbs./day compared with steers receiving a normal implant. The causes of missing and partial implants could be due to operator error (implants pellets being pushed through the ear or the implant gun being pulled out too quickly), an empty implant cartridge, or abscesses that are developed due to local infection at the implant site. The abscess issue is one that can be a great concern and can be avoided with proper sanitation and sanitation and care at the implant site.

## Three basic rules

The preceding discussion basically leads to three keys to implanting that can help in optimizing the use of these valuable tools.

#### 1. Don't run out

As discussed in the sections on mode-of-action and implant payout, the available hormone in implants will not last indefinitely. As cattle approach physiological maturity, they shift from depositing lean muscle to fat. The deposition of fat is less energetically efficient that lean muscle. In addition, while marbling deposition occurs in a linear manner throughout the cattle lifetime, backfat deposition accelerates rapidly as cattle approach maturity (Figure 2).<sup>4</sup> Therefore, the most important time to have an active implant is toward the end of the finishing period to avoid drastic reductions in feed efficiency and rapid increases in fat deposition that may lead to carcass discounts due to excessive fatness (USDA Yield Grade 4 and 5 carcasses). When in doubt, it is recommended to estimate more days-onfeed rather than less when planning implant programs. This will provide greater peace of mind in case cattle are fed beyond the estimated marketing date.

#### 2. Don't get too aggressive too early

Implanting too aggressively too early may lead to increased growth at a young age, but that early growth may negatively affect subsequent growth performance.<sup>7</sup> Marbling score appears to increase linearly with days-on-feed.<sup>4</sup> Implanting too aggressively too early may alter the slope of the marbling accretion line resulting in a decrease in quality grade.<sup>4</sup> It is important to match the implant to the cattle type. For instance, an aggressive terminal implant (Revalor-200 or Synovex Plus) may be an ideal fit for a finishing steer or heifer during their last 100 dayson-feed, but is not a good fit for a 500-lb feeder calf just entering the feedlot. There are 27 implants available, and they all serve a purpose, whether it be for a suckling calf on the cow, a weaned stocker steer or heifer on grass, a steer or heifer on a low-energy diet upon entry to the feedlot, or a steer or heifer on a highenergy finishing diet in the feedlot.

#### 3. Apply implants properly

This rule was covered in the section on proper implanting technique and common implanting abnormalities. Implanting should be the rate-limiting step in cattle processing. Proper training and subsequent quality control checks are wise investments to ensure that implants are being applied properly.

## Conclusion

Implants provide the greatest monetary return of any animal health technology in the feedlot segment and the second greatest return of any animal health technology in the cow-calf and stocker segments. They are widely used and accepted as an important tool for beef production. However, there is not a one-size-fits-all implant, and many items should be considered prior to implanting a group of cattle. Through adhering to a few key rules, implants can be used to help optimize cattle performance and ultimately profitability.

#### References

1. APHIS, 2013. The use of growth-promoting implants in US feedlots. APHIS info sheet. https://www.aphis.usda.gov/ animal\_health/nahms/feedlot/downloads/feedlot2011/Feed11\_is\_ Implant\_1.pdf. Accessed September 16, 2021.

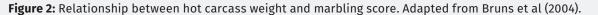
2. Berry BA, Perino LJ, Galyean ML, Montgomery TH, Bachman S. Association of implanting abnormalities with growth performance of feedlot steers. *Prof Anim Sci* 2000; 16:128-133.

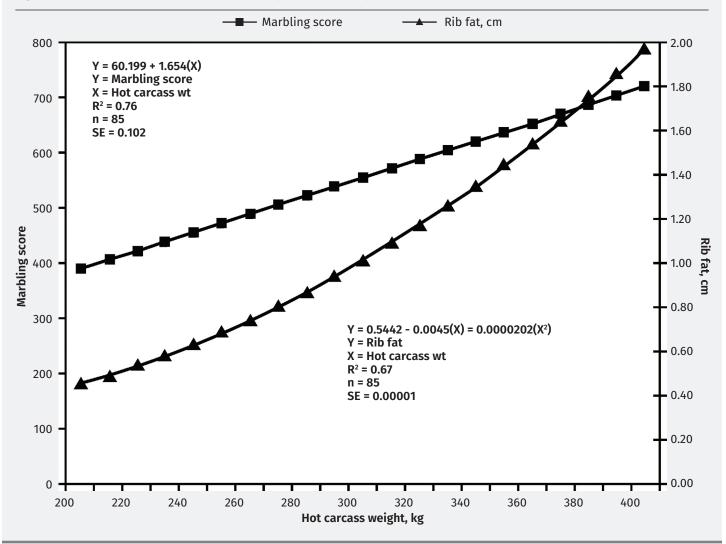
3. Brandt RT. Factors affecting release rates and blood levels of hormones from steroidal implants, in Proceedings. Impact of Implants on Performance and Carcass Value of Beef Cattle Symposium, Oklahoma State University 1997; 34-39.

4. Bruns RW, Pritchard RH, Boggs DL. The relationship among body weight, body composition, and intramuscular fat content in steers. *J Anim Sci* 2004; 82:1315-1322.

5. Depenbusch BE, Corrigan ME, Crawford GI, Hutcheson JP, Nichols WT, Nuttelman BL, Streeter ME. Effects of time of administration of an implant containing 200 mg of trenbolone acetate and 20 mg of estradiol in finishing heifers given 80 mg of trenbolone acetate and 8 mg of estradiol at initial processing and fed for 181 days. *J Anim Sci* 2018; 96(Suppl 2):244.

6. Duckett SK, Pratt SL. Anabolic implants and meat quality. *J* Anim Sci 2014; 92:3-9.





7. Gentry WW, Pritchard RH, Hales KE. Post-weaning performance and carcass characteristics of steers implanted during the suckling phase with a combination of estradiol benzoate and trenbolone acetate, in Proceedings. Plains Nutrition Council Spring Conference 2018; 118.

8. Guiroy PJ, Tedeschi LO, Fox DG, Hutcheson JP. The effects of implant strategy on finished body weight of beef cattle. *J Anim Sci* 2002; 80:1791-1800.

9. Hayden JM, Bergen WB, Merkel RA. Skeletal muscle protein metabolism and serum growth hormone, insulin, and cortisol concentrations in growing steers implanted with estradiol-17 $\beta$ , trenbolone acetate, or estradiol-17 $\beta$  plus trenbolone acetate. *J Anim Sci* 1992; 70-2109-2119.

10. Johnson B, Anderson P, Meiske J, Dayton W. Effect of a combined trenbolone acetate and estradiol implant on feedlot performance, carcass characteristics, and carcass composition of feedlot steers. *J Anim Sci* 1996; 74:363–371.

11. Johnson B, Beckett J. Application of modern growth enhancing technologies in modern beef production. Executive summary. American Meat Science Association Reference Paper 2014. https://meatscience.org/docs/default-source/ publications-resources/white-papers/application-of-growthenhancing-compounds-in-modern-beef-production-2015-final. pdf?sfvrsn=a9180b3\_2. Accessed September 16, 2021. 12. Kuhl GL. Stocker cattle responses to implants, in *Proceed*ings. Impact of Implants on Performance and Carcass Value of Beef Cattle Symposium, Oklahoma State University 1997; 51-62.

13. Lawrence JD, Ibarburu M. Economic analysis of pharmaceutical technologies in modern beef production. http:// www2.econ.iastate.edu/faculty/lawrence/Pharma%202007%20 update.pdf. Accessed Sept 16, 2021.

14. Ohnoutka CA, Boyd BM, Hilscher FH, Nuttelman BL, Crawford GI, MacDonald JC, Erickson GE. Evaluation of reimplant window with Revalor-200 on steer performance and carcass characteristics. *Nebraska Beef Cattle Report* 2019; 79-81.

15. Parr SL. Anabolic implant strategies in beef production: A practical guide, in Proceedings. American Association of Bovine Practitioners Annual Conference 2020; 53(1):20-24.

16. Rogers GM, King ME, Hill KL, Wittum TE, Odde KG. The effect of growth-promoting implant status on the sale price of beef calves sold through a livestock video auction service from 2010 through 2013. *Prof Anim Sci* 2015; 31:443-447.

17. Selk G. Implants for suckling steer and heifer calves and potential replacement heifers, in Proceedings. Impact of Implants on Performance and Carcass Value of Beef Cattle Symposium, Oklahoma State University 1997; 40-50. Table 1: Currently approved and available beef cattle implants

| Implant                | Sourcea | Carrierb    | Zc<br>(mg) | Ed (mg) | TPe<br>(mg) | TBAf<br>(mg) | Approx. days-<br>of-activity         | Approved uses   |
|------------------------|---------|-------------|------------|---------|-------------|--------------|--------------------------------------|---|
| Ralgro                 | МАН     | Lactose     | 36         |         |             |              | 70 (feedlot),<br>100-120<br>(calves) | Suckling, stocker,<br>and feedlot steers<br>and heifers |
| Compudose              | EAH     | SR          |            | 25.7    |             |              | 175                                  | Steers, feedlot heifers                                 |
| Encore                 | EAH     | SR          |            | 43.9    |             |              | 350                                  | Steers of all classes                                   |
| Synovex C              | ZAH     | PEG         |            | 10      |             |              | 120                                  | Steer and Heifer calves,<br>Feedlot steers              |
| Component E-C          | EAH     | PEG         |            | 7       |             |              | 120                                  | Steer and heifer calves                                 |
| Revalor-G              | MAH     | Cholesterol |            | 8       |             | 40           | 130                                  | Stocker steers and heifers                              |
| Component TE-G         | EAH     | Cholesterol |            | 8       |             | 40           | 130                                  | Stocker steers and heifers                              |
| Synovex One<br>Grass   | ZAH     | PEG         |            | 21      |             | 150          | 200                                  | Stocker steers and heifers                              |
| Revalor-IH             | MAH     | Cholesterol |            | 8       |             | 80           | 130                                  | Feedlot heifers   |
| Component TE-IH        | EAH     | Cholesterol |            | 8       |             | 80           | 130                                  | Feedlot heifers   |
| Revalor-IS             | MAH     | Cholesterol |            | 16      |             | 80           | 130                                  | Feedlot steers  |
| Component TE-IS        | EAH     | Cholesterol |            | 16      |             | 80           | 130                                  | Feedlot steers  |
| Synovex H              | ZAH     | PEG         |            | 20      | 200         |              | 130                                  | Stocker and Feedlot heifers                             |
| Component E-H          | EAH     | PEG         |            | 20      | 200         |              | 130                                  | Stocker and Feedlot heifers                             |
| Synovex S              | ZAH     | PEG         |            | 20      |             |              | 130                                  | Stocker and Feedlot steers                              |
| Component E-S          | EAH     | PEG         |            | 14      |             |              | 130                                  | Stocker and Feedlot steers                              |
| Synovex Choice         | ZAH     | PEG         |            | 14      |             | 100          | 130                                  | Feedlot steers and heifers                              |
| Revalor-S              | MAH     | Cholesterol |            | 24      |             | 120          | 130                                  | Feedlot steers  |
| Component TE-S         | EAH     | Cholesterol |            | 24      |             | 120          | 130                                  | Feedlot steers  |
| Revalor-H              | MAH     | Cholesterol |            | 14      |             | 140          | 130                                  | Feedlot heifers   |
| Component TE-H         | EAH     | Cholesterol |            | 14      |             | 140          | 130                                  | Feedlot heifers   |
| Revalor-200            | MAH     | Cholesterol |            | 20      |             | 200          | 130                                  | Feedlot steers and heifers                              |
| Component TE-<br>200   | EAH     | Cholesterol |            | 20      |             | 200          | 130                                  | Feedlot steers and heifers                              |
| Synovex Plus           | ZAH     | PEG         |            | 28      |             | 200          | 130                                  | Feedlot steers and heifers                              |
| Synovex One<br>Feedlot | ZAH     | PEG         |            | 28      |             | 200          | 200                                  | Feedlot steers and heifers                              |
| Revalor-XH             | MAH     | Cholesterol |            | 20      |             | 200          | 200                                  | Feedlot heifers   |
| Revalor-XS             | MAH     | Cholesterol |            | 40      |             | 200          | 200                                  | Feedlot steers  |

18. Smith ZK, Johnson BJ. Mechanisms of steroidal implants to improve beef cattle growth: a review. *J Appl Anim Res* 2020. 48(1):133-141.

19.Smith ZK, Thompson AJ, Hutcheson JP, Nichols WT, Johnson BJ. Evaluation of coated steroidal implants containing trenbolone acetate and estradiol- $17\beta$  on live performance, carcass traits, and sera metabolites in finishing steers. *J Anim Sci* 2018. 96:1704-1723.

Ŷ